Product datasheet

Specification





Regulated Power Supply, 100-240V AC, 24V 0.4 A, single phase, Modular

ABLM1A24004

Main

Range of product	Modicon Power Supply			
product or component type	Power supply			
Power supply type	Regulated switch mode			
Variant option	Modular			
Enclosure material	Plastic			
Nominal input voltage	100240 V AC single phase 100240 V AC phase to phase			
Rated power in W	10 W			
Output voltage	24 V DC			
Power supply output current	0.42 A			

Complementary

- · · · · · · · · · · · · · · · · · ·	
nput voltage limits	90264 V AC
Nominal network frequency	5060 Hz
Network system compatibility	TN
	TT
	ІТ
laximum leakage current	0.25 mA 240 V AC
nput protection type	Integrated fuse (not interchangeable) 1 A
	External protection (recommended) 20 A Curve B
	External protection (recommended) 20 A Curve C
	External protection (recommended) 2 A Curve B
	External protection (recommended) 2 A Curve C
nrush current	15 A at 115 V
	30 A at 230 V
Power factor	0.52 at 115 V AC
	0.40 at 230 V AC
Efficiency	80 % at 115 V AC
	80 % at 230 V AC
Power dissipation in W	2.5 W
Current consumption	< 0.3 A 115 V AC
	< 0.2 A 230 V AC
Turn-on time	<2s
Holding time	> 10 ms 115 V AC
	> 60 ms 230 V AC
Startup with capacitive loads	3000 μF
esidual ripple	< 100 mV
· ·	· ·

Meantime between failure [MTBF]	F] 5000000 h at 25 °C, full load 1000000 h at 55 °C, 80 % load			
Output protection type	Against overload and short-circuits, protection technology: automatic reset Against over temperature, protection technology: manual or automatic reset Against overvoltage, protection technology: manual or automatic reset			
Connections - terminals	Screw connection: 0.51.5 mm², (AWG 20AWG 16) without wire end ferrule for input/output Screw connection: 0.51 mm², (AWG 20AWG 18) with wire end ferrule for input/output			
Line and load regulation	< 0.5 % at in line < 1 % at 0 to 100 % load			
Status LED	1 LED (green) output voltage			
Depth	55.6 mm			
Height	91 mm			
Width	18 mm			
net weight	0.099 kg			
Output coupling	Serial			
Mounting support	Top hat type TH35-15 rail conforming to IEC 60715 Top hat type TH35-7.5 rail conforming to IEC 60715 Double-profile DIN rail panel mounting			
Supply	SELV conforming to IEC 60950-1 SELV conforming to IEC 60204-1 SELV conforming to IEC 60364-4-41			
Dielectric strength	3000 V AC input/output			
Service life	10 year(s)			
Overvoltage category	II			

Environment

Ambient air temperature for operation	-2555 °C without current derating mounting position A < 2000 m 5570 °C with current derating of 2.67 % per °C mounting position A < 2000 m			
Electrical shock protection class	Class II without PE connection			
Pollution degree	2			
Vibration resistance	3 mm (f= 29 Hz) conforming to IEC 60721-3-3 10 m/s² (f= 9200 Hz) conforming to IEC 60721-3-3			
Electromagnetic immunity	Immunity to electrostatic discharge - test level: 8 kV (contact discharge) conforming to IEC 61000-4-2 Immunity to electrostatic discharge - test level: 15 kV (air discharge) conforming to			
	IEC 61000-4-2			
	Electromagnetic field immunity test - test level: 15 V/m (80 MHz2 GHz) conforming to IEC 61000-4-3			
	Electromagnetic field immunity test - test level: 5 V/m (22.7 GHz) conforming to IEC 61000-4-3			
	Electromagnetic field immunity test - test level: 5 V/m (2.76 GHz) conforming to IEC 61000-4-3			
	Immunity to fast transients - test level: 4 kV (on input-output) conforming to IEC 61000-4-4			
	Surge immunity test - test level: 4 kV (between power supply and earth) conforming to IEC 61000-4-5			
	Surge immunity test - test level: 3 kV (between phases) conforming to IEC 61000-4-5 Immunity to conducted disturbances - test level: 15 V (0.1580 MHz) conforming to IEC 61000-4-6			
	Immunity to magnetic fields - test level: 30 A/m (5060 Hz) conforming to IEC 61000-4-8			
	Immunity to voltage dips - test level: 100 % (1 cycle) conforming to IEC 61000-4-11 Immunity to voltage dips - test level: 60 % (10 cycles) conforming to IEC 61000-4-11 Immunity to voltage dips - test level: 30 % (25 cycles) conforming to IEC 61000-4-11 Disturbing field emission conforming to EN 55016-2-3 Limits for harmonic current emissions conforming to IEC 61000-3-2 conforming to EN 55016-1-2 conforming to EN 55016-2-1			
Electromagnetic emission	Conducted emissions conforming to IEC 61000-6-3 Radiated emissions conforming to IEC 61000-6-4			

Packing Units

racking office	
Unit Type of Package 1	PCE
Number of Units in Package 1	1
Package 1 Height	3.000 cm
Package 1 Width	9.000 cm
Package 1 Length	14.000 cm
Package 1 Weight	111.000 g
Unit Type of Package 2	S02
Number of Units in Package 2	28
Package 2 Height	15.000 cm
Package 2 Width	30.000 cm
Package 2 Length	40.000 cm
Package 2 Weight	3.365 kg
Unit Type of Package 3	P06
Number of Units in Package 3	448
Package 3 Height	75.000 cm
Package 3 Width	80.000 cm
Package 3 Length	60.000 cm
Package 3 Weight	61.840 kg

Sustainability Green Premium

Green PremiumTM **label** is Schneider Electric's commitment to delivering products with best-inclass environmental performance. Green Premium promises compliance with the latest regulations, transparency on environmental impacts, as well as circular and low-CO₂ products.

Guide to assessing product sustainability is a white paper that clarifies global eco-label standards and how to interpret environmental declarations.

Learn more about Green Premium >

Guide to assess a product's sustainability >





Transparency RoHS/REACh

Well-being performance



Mercury Free



Rohs Exemption Information

Yes

Certifications & Standards

Reach Regulation	Pro-active compliance (Product out of EU RoHS legal scope)		
Eu Rohs Directive			
China Rohs Regulation	China RoHS declaration		
Environmental Disclosure	Product Environmental Profile		
Weee	The product must be disposed on European Union markets following specific waste collection and never end up in rubbish bins		
Circularity Profile	End of Life Information		

Product datasheet

ABLM1A24004

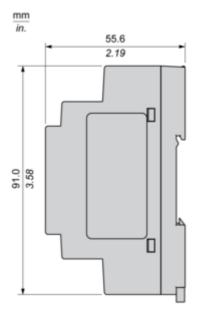
Dimensions Drawings

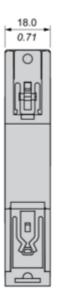
Electrical Safety

- If the unit is use in a manner not specified by the manufacturer, the protection provided by the equipment may be impaired.
- For means of disconnection a switch or circuit breaker, located near the product, must be included in the installation. A marking as disconnecting device for the product is required.
- The device has an internal fuse. The unit is tested and approved with branch circuit protective device up to 20A. This circuit breaker can be used as disconnecting device.
- The power supply is only suitable for audio, video, information, communication, industrial and control equipment.

Dimensions

Side and Rear View

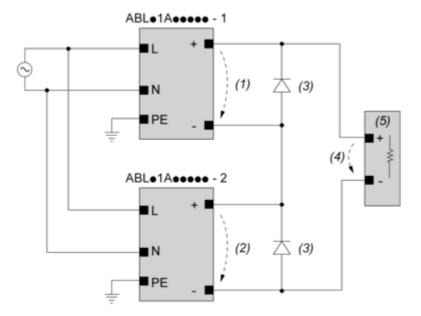




Connections and Schema

Connections and Schema

Series Connection



- (1): V_{out1}
- (2) : V_{out2}
- (3) : 2 x Diode, V_{RRM}> 2 x V_{out1/2}, I_F > 2 x I_{nom1/2}
- (4) : V_{Load} = 2 x V_{out}
- (5) : Load

Connections and Schema

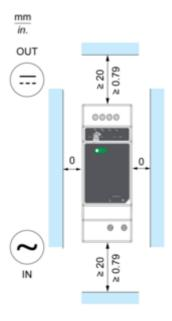
		(1)		
		<40°C	<50°C	<70°C
ABLM1A24004		60°C	75°C	75°C
ABLM1A12010		60°C	75°C	90°C
ABLM1A24006		60°C	75°C	90°C
ABLM1A05036	Input	60°C	75°C	90°C
	Output	75°C	90°C	90°C
ABLM1A12021		60°C	75°C	90°C
ABLM1A24012		60°C	75°C	90°C
ABLM1A12042		60°C	75°C	90°C
ABLM1A24025		60°C	75°C	90°C

(1): Ambient

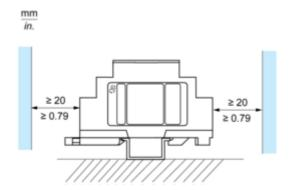
Mounting and Clearance

Mounting

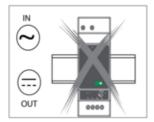
Mounting Position A

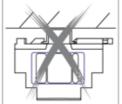


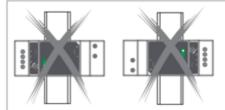
Mounting Position B



Incorrect Mounting

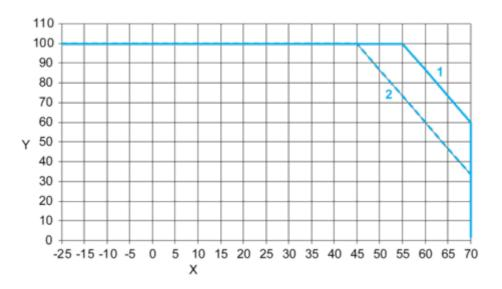






Performance Curves

Performance Curve



X: Ambient Temperature (°C)
Y: Percentage of Max Load (%)
1: Mounting A & B, altitude 2000M
2: Mounting A & B, altitude 5000M